

DANUBE HOME

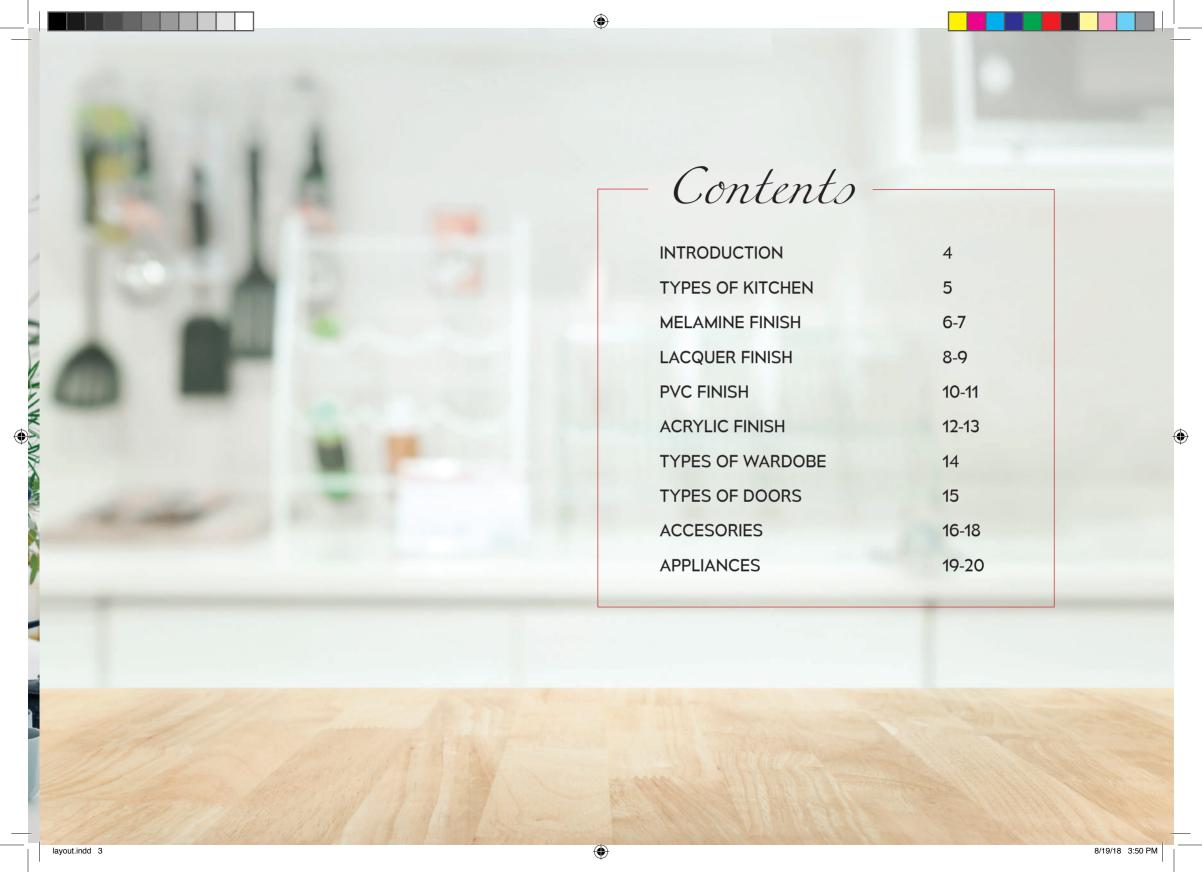


ABOUT US

If elegant kitchen designs have been running through your mind, it is time to make that vision a reality as Danube Home brings to you a customized solution with innovative tools and right team to create a kitchen space as per your taste and desire. To cater to the demand of cosmopolitan customers the brand brings in the vast and trendy range in a pocket friendly price. Our range of smart storage spaces, counter tops, kitchen hardware, accessories and appliances in the choicest selection of designs, materials and colours will spoil you for choice. Also, we offer the finest range of finishes - PVC finishes, Melamine Finishes, Lacquer Finishes & Acrylic finishes. Aesthetic comes together with fluency in function.









AN INTRODUCTION TO MODULAR KITCHENS

What exactly is a modular kitchen? It is simply a term used for the modern-day kitchen furniture layout which is especially designed to optimize functionality and the use of space. These kitchens use various modules (units) of cabinets that are crafted out of diverse materials and hold kitchen accessories inside. The basic structure of a modular kitchen is extremely practical. The units on the floor are called 'base cabinet' and serve as the foundation for the kitchen worktop which is usually made out of granite, marble, tile or wood. The ones fastened on the wall for storage purpose are known as 'wall cabinets'. There is even a 'tall storage unit' created for smaller kitchen and apartments.

While these modules from the framework, a modular kitchen also constitutes wooden cabinets, counter tops, internal accessories, as well as electro-domestic gadgets like a chimney, hob, built-in oven and sink. In some high-end kitchens, a refrigerator and dishwasher may also be included. A designer usually creates the kitchen using modules of standardized sizes that can be adapted to individual spaces. The modules are used in various combinations to get a range of modular kitchens. So, it's never difficult to find one that will suit exactly what you need.

HOW TO PLAN YOUR DANUBE KITCHEN

- When you plan your kitchen, our supervisor or designer will first undertake a
 site visit to get all detailed measurements of your kitchen. This will also help them
 understand your requirements.
- If you need any extra storage space, appliances and so on, remember to inform
 the designer at this stage itself. This is so that your kitchen can be planned and
 designed in a systematic way.
- Once the cost and design of your kitchen is finalized, we will give you all the electrical, tiling and plumbing details according to the final layout.
- After all the civil work is done, our team will take the final measurements of your kitchen and will also inform you if there are any changes in design due to civil changes at the site.
- Then, we will place the order and have it delivered within the required time frame,
 with the finish and material selected by you.
- · After installing your kitchen we will be having site inspection by our supervisor.

WHEN TO BUY YOUR DANUBE KITCHEN


Buying and planning your kitchen requires some expertise. Here are a few simple steps that will ensure you make the ideal choice and step it up perfectly for your home.

- There are two scenarios in which you will plan a kitchen while buying a new house, or while renovating your present home.
- In the first case, the best time to plan your kitchen is at the plastered level, before
 the contractor or builder provides platform.
- While renovating, it's best to plan the layout after your existing kitchen is demolished.

SERVICES PROVIDED

FREE

3D Designing Service



OUR TEAM OF INTERIOR DESIGNERS AT DANUBE HOME SHOWROOM WILL CREATE 3D DESIGNS OF WHAT YOU HAVE VISUALIZED, FREE FOR ALL CUSTOMERS.



Site inspection as per availability of client.



Free delivery



Supply of material in 7 working days



Design & Quote with in no time.



Free installation with quality work.



Modular kitchens come in multiple shapes, styles and arrangements. But only one thing remains common across all of them - the work triangle. This is the basic and scientific principle that has been used in designing ergonomic and functional kitchens through the years. The idea behind this is quite simple. You should be able to draw a triangle between the 3 Work Centre's of the kitchen. These are .

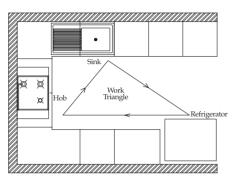
- 1. The hob A place where the food is cooked.
- 2. The refrigerator A place which is most likely to store the food.
- 3. The kitchen sink A place where the food is cleaned and prepared for cooking.

Most modular kitchens are designed keeping the kitchen work triangle as their fulcrum. Offering you an extremely efficient kitchen experience.



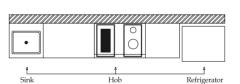






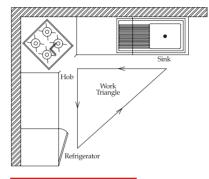
U-SHAPED KITCHEN

The U-shaped kitchen is the most versatile layout for kitchens regardless of whether they are large or small. The layout offers continuous counter tops and ample storage, which surround the space to access the stored items easily.



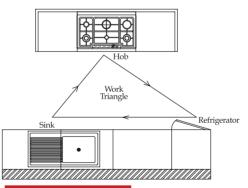
THE STRAIGHT LINE KITCHEN

The straight line kitchen floor plan is ideal for smaller kitchens. The work triangle in this kitchen layout is less like a triangle and more of a walk, with all the three main elements along one side of the wall.



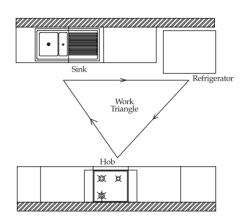
THE L-SHAPED

The L-shaped kitchen is one of the most popular models. The work triangle in this layout is uninterrupted by the movement of people and there is ample room for appliances.



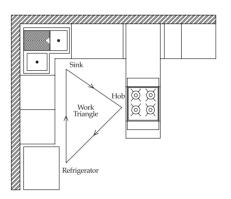
THE ISLAND KITCHEN

The island kitchen has one of the three main elements, especially the hob, placed separately from the cabinets. The setup makes it look like an isolated island.




THE PARALLEL KITCHEN

The parallel kitchen has a workspace large enough for one cook. In thiskitchen floor plan, the work domains face each other on parallel walls, creating a small triangle.



THE PENINSULA KITCHEN

In a peninsula kitchen, as the name suggests, the cabinets surround the work area in the kitchen on three sides.



offers a greater variety of colors and sheens.

































48 Color options to choose from



elaborate to the simple, there's a door style for every home design. Take a look at some of the better-known styles here and see which will work for your home's style and your budget



7 Color options to choose from





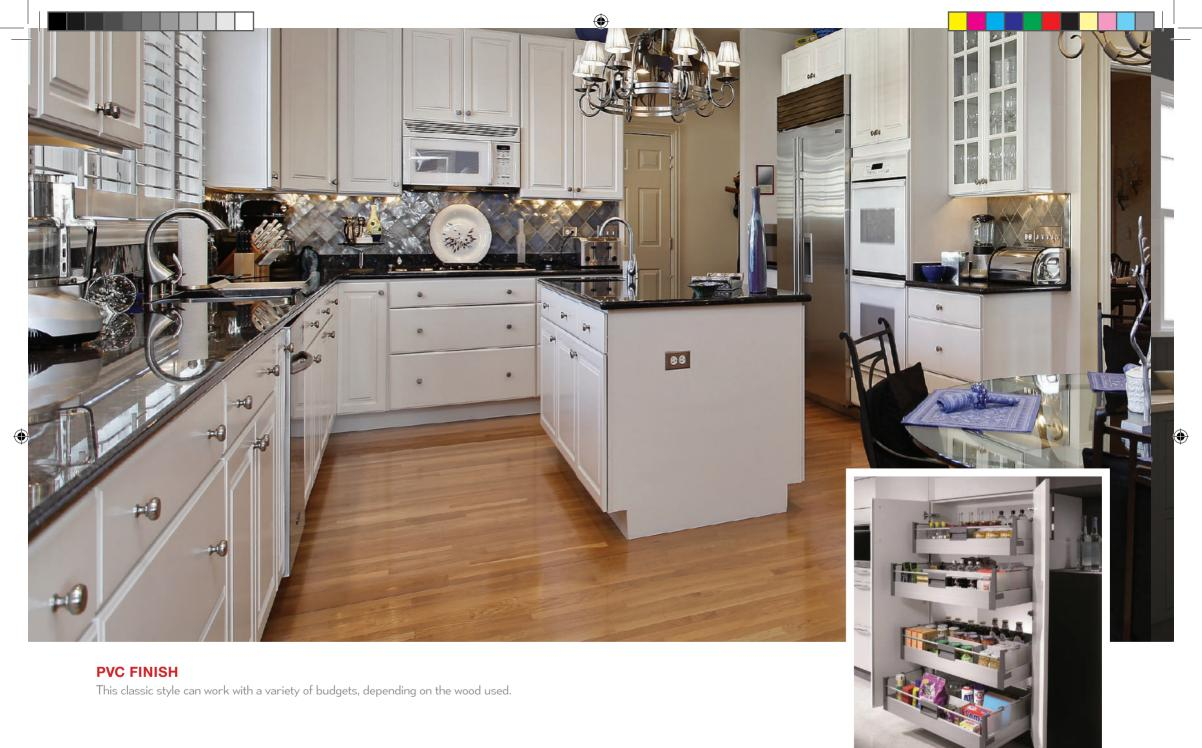














8 Color options to choose from




















12 Color options to choose from



















Types of WARDOBE -

W462 x D515 mm W925 x D515 mm — W462 x D515 mm W925 x D515 mm -— W925 x D515 mm −









231400100038

1 Door Wardobe with 1 shelf, 1 hanger rods & 2 drawers

231400100034

2 Door Wardobe with 1 shelf and 2 hanger rods

231400100037

1 Door Wardobe with 4 shelf

231400100036

2 Door Wardobe with 1 shelf, 1 hanger rods & 3 Drawer

231400100035

2 Door Wardobe with 4 shelf, 1 hanger rods & 2 drawer



- Types of DOORS -



45cm PVC SWING DOOR (LATTE) 231400100045



45cm PVC SWING DOOR (BROWN WOOD) 231400100044



45cm PVC SWING DOOR (MOCHA) 231400100046



45cm ACRYLIC SWING DOOR (SAND)
231400800014



45cm ACRYLIC SWING DOOR (WHITE)
231400800012



45cm PVC SWING DOOR (BEIGE) 231400800013



MIRROR SWING DOOR 231401600006



SLIDING DOOR - Top / Bottom White Glass Middle Fabric P787-13 231400800006



SLIDING DOOR - Top / Bottom-Black Glass Middle Fabric P988-01 231400800007



SLIDING DOOR-Top / Bottom - PVC Cappuccino Middle Mirror 231401600007



MIRROR SLIDING DOOR 231401600003



Accessories -





PULLOUT C0402 - 60 231400700202



PULLOUT 3 LAYER E0805 - 30/40 231400700199/200



PULLOUT E0805 -35H 231400700203



DETERGENT PULLOUT E0806 - 20D 231400700204



BOTTLE PULLOUT E0806-25 231400700201

BAMBOO ADJ CUTTERLY

60 TO 90CM DRAWER

231203600043



BOWL BASKET E0808 - 80A/90A 231400700194/95



PLAIN BASKET E0809 60A/80A/90A 231400700196/197/198



PLATE HOLDER GR2363 231400700208



MILANO PGD10B WINE BOTTLE HOLDER 60cm 231400700281



MILANO PGD09B WINE GLASS HOLDER 60cm 231400700280

MC040660A-W564 x D500 x H1700 231400700261

18 | **DANUBE HOME** Kitchen Catalogue

BAMBOO PLADE HOLDER

90CM DRAWER

231203600042





GTPT HCJ733 - 60/80/90 231400700230/31/32



PIPE CONNECTOR L22×W20×H55mm 231400700233



PIPE 16×L=1000mm 231400700234



231400700209/10



PVC WASTE BIN 231400700235



WALL ROUND CAROUSEL HZJ302 231400700215



HCJ102 231400700225



CORNER WALL HUNG WALL HUNG BOTTLE HOLDER HCJ304 231400700226



WALL HUNG PLAIN HOLDER HCJ304 231400700229



TISSUE FOIL HOLDER HCJ503 TISSUE HOLDER HCJ506 231400700227



231400700228



TALL BASKET HPJ824B 231400700211



· Accessories -



GLASS ROLLER SHUTTER RSG-300 (B) W600 x H1370mm 231401600001 (BLACK) / 231401600002 (WHITE)



BASE PLAIN BASKET 201 HPJ - (60 / 80 / 90) - 3A 231400700218/19/20



PULLOUT BASKET 201 HPJD719 - 40 / 30 231400700221/222



SPICE PULLOUT BASKET 201 HPJ602E - 30 / 40 231400700223/224



Rice Bin CK045-400 231400700257



CORNER PULLOUT 90x90 HZJ401 231400700212



BASE BOWL BASKET 201 HPJ - (80 / 90) - 3B 231400700216/17



BLIND LEMON TRAY HZJ501 - L / R 231400700213/214





MILANO DUCTING HOOD HEF22 (J-600MM) 231401500235 (J-900MM) 231401500236

- 1. 60cm Chimney Hoods
- 2. 760 m3/hr air flow
- 3. 4 Speeds eletronic sensor touch switch
- 4. 3 layer washable aluminum grease filters
- 5. 2*LED lights
- 6. Charcoal filters
- 7. Two chimney(inside and outside) height:400mm
- 8. Rated Volatage and frequency: 220/50 Hz



MILANO RECYCLE HOOD HSM101 (600MM) 231401500237 (900MM) 231401500238

- 1, 60cm Slim Hoods
- 2. One motor with 300 m3/hr air flow
- 3. 3 Speeds push button
- 4. 3 layers washable aluminum grease filters
- 5. 2 x 40W Lamps
- 6. WITH Charcoal filters



MILANO OVEN EOMA69MGB 231401500082

60cm Basic Electric Oven 9 functions Top and bottom heater Top and bottom heater Oven capacity: 56L Low noise: <45dB Features: Mechanical control knob Professional cooking program pre-setting Temperature sensor:Probe type(Liquid) Triple-glazed removable door(<50°C) Full inner Glass (top new patended techonology) Temperature controller:50-250°C Easy clean enamelled cavity Cavity side track











MILANO MICROWAVE D90D25ESL-XGA-RR04 231203300840

- 1. 60cm Miccrowave
- 2. Power Output 900W / Grill 1000W / 230 240V ~ 50Hz
- 3. Capacity 25 litres
- 4. Stainless Steel cavity, Acrylic control panel & frame kit
- 5. Preset express cooking
- 6. LED Display









MILANO GAS HOB (912GSB1-C2)231401500084

- 1, 90cm hob:870*510*105mm
- 2. Original Sabaf burner
- 3. 1 dual control burner 5kw
- 4. 1 rapid burner 3.0kw
- 5. 2 semi-rapid burner 1.75kw
- 6. 1 auxiliary burner 1.0kw
- 7. Cast iron pan support with safety device
- 8. Electric ignitition



MILANO GAS HOB (618GSB2-C2)231401500085

- 1, 60cm hob:590*510*105mm
- 2. Original Sabaf burner
- 3. 1 rapid burner 3.0kw
- 4. 2 semi-rapid burner 1.75kw
- 5. 1 auxiliary burner 1.0kw
- 6. Cast iron pan support with safety device
- 7. Electric ignitition



MILANO CERAMIC HOB RZ94T 231401500088

- 1. Ceramic black glass cooktop
- 2. 90cm 4 zones ceramic hob
- 3. Overheat self protection
- 4. Touch control
- 5. Auto-safety switch off
- 6. Efficiency:78%
- 7. 9-stage power setting ,child lock
- 8. Residual heat indicator for all zones
- 9. 1 Ø140/210mm: 1000/2200W
- 10. Ø140mm: 1200W; 1Ø120/180mm:
- 11. 700/1700W



MILANO CERAMIC HOB RZ64T 231401500087

- 1. Ceramic black glass cooktop
- 2. 60cm build in hob
- 3. 4 heating zones
- 4. Touch control
- 5. Auto-safety switch off
- 6. 9-stage power setting
- 7. Residual heat indicator for all zones
- 8. 1Ø140/210mm: 1000/2000W
- 9. 1Ø120/180mm: 1000/2200W



MILANO CERAMIC HOB RZ32T 231401500086

- 1. Ceramic black glass cooktop
- 2. 2 heating zones
- 3. 30cm build in hob
- 4. Touch control
- 5. Auto-safety switch off
- 6. Residual heat indicator for all zones
- 7. 9-stage power setting
- 8. Child lock
- 9. 1Ø120/180mm: 700/1700W
- 10. 1Ø140mm: 1200W



•

210,000 Square feet WAREHOUSE









DANUBE HOME